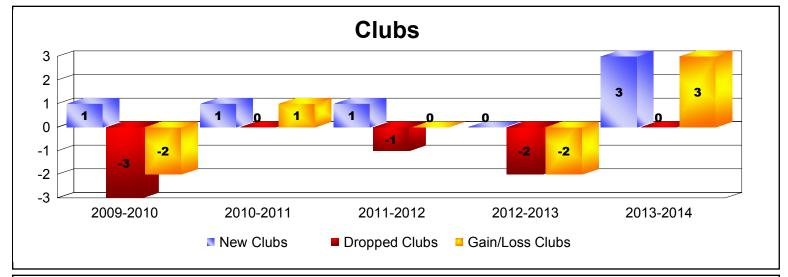
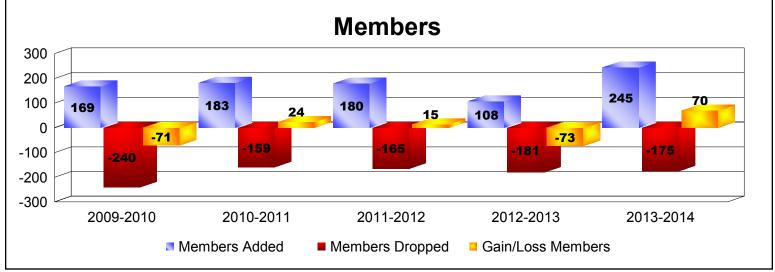
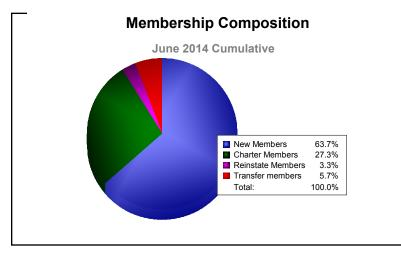
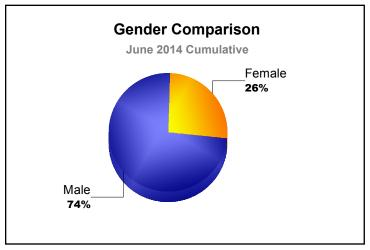
District 201V14 As of June 2014 Cumulative

Year	New Clubs	Dropped Clubs	Gain/ Loss Clubs	New Members	Charter Members	Reinstate Members	Transfer Members	Total Member Added	Total Members Dropped	Gain/ Loss Members
2009-2010	1	-3	-2	125	21	4	19	169	-240	-71
2010-2011	1	0	1	144	21	5	13	183	-159	24
2011-2012	1	-1	0	124	25	9	22	180	-165	15
2012-2013	0	-2	-2	98	0	3	7	108	-181	-73
2013-2014	3	0	3	156	67	8	14	245	-175	70
Average	1	-1	0	129	27	6	15	177	-184	-7









MBR0065 Page 1 of 1 9/2/2014 12:31:10PM